APRIL 2016 dragspecialties.com



TECHNO RESEARCH

Just about a year ago we welcomed Techno Research onboard with their unique tuning and diagnostic products available for any size shop and service level. We know many of you got to meet this team at shows and rallies around the country where you learned how to save time and make more money using their latest products. If you have not gotten to meet them yet, we suggest you get to a show soon and be ready for Spring tuning.



O2 INSTALLATION KIT

- Kit is comprised of two 0, sampler blocks, an exhaust port jet, two five-foot exhaust hoses and special attachment bolts
- Bolts consist of 25 Rivnuts, seal screws and seal washers
- One hydraulic insertion tool (with case) and one drill bit included for installation
- When combined with a set of wideband O_z sensors, the O_z installation kit allows you to get the most accurate readings so you can get the best possible results out of your tune
- · No pump or sampling tube required

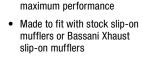
- . Monitors both cylinders simultaneously
- · Measures exhaust gas correctly
- · Prevents reversion air and false lean readings
- · Fast, accurate readings with almost no delay
- · Easy installation with no welding required
- Compatible with Dynamometer or Portable Data Logger
- When finished, heat shields cover seal screws to maintain original look



PART #DESCRIPTIONSUG. RETAIL3807-0378 0_2 Installation kit\$594.95



- 1¾" headpipes with 18mm and 12mm 02 ports
- 2x2 design allows fitment of stock heat shields



1802-0326*

Advanced inner collector for



For 09-16 FLHT, FLHR, FLHX, FLTRX models



\$399.95





4" ELIMINATOR 400 SLIP-ON MUFFLERS

- Large 4" round mufflers are finished with race-inspired CNC machined billet end caps
- Tuned to give 95 and later Baggers a deep and aggressive roar
- · Available in chrome, chrome with black tip or matte black
- · Sold in pairs
- · Made in the U.S.A.





PART# **DESCRIPTION** SUG. RETAIL FOR 95-16 FLT, FLHT, FLHX, FLTR, FLHR AND H-D FL TRIKE MODELS (EXCEPT 15-16 FLRT) \$499.95 1801-0898 Chrome 1801-0899 Chrome w/ black end caps 499.95 1801-0900 Matte black 499.95

1801-0900

3" LONGTAIL MUFFLERS FOR SPRINGER SOFTAIL

• 29" Longtail mufflers with baffles · Mount to OEM bracket

· Sold in pairs

. Made in the U.S.A.



| PART # | DESCRIPTION | SUG. RETAIL |
|-----------|----------------------------------|-------------|
| 1801-0901 | For 97-03 FLSTS and 05-07 FLSTSC | \$599.95 |

21/4" MUFFLERS FOR SOFTAILS WITH TRUE DUAL CROSSOVER HEADERS

27" Longtail mufflers for use with Samson's 1¾" True Dual crossover headers PART #s 1800-1191, 1800-1192, 1802-0203, 1802-0220 or 1802-0221

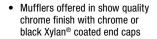


| PART # | DESCRIPTION | SUG. RETAIL |
|-----------|-----------------------|-------------|
| 1801-0902 | 27" Longtail mufflers | \$599.95 |



SPO® TOURING MUFFLERS

- · One-of-a-kind styling and sound
- Big block rumble, but not too loud when cruising down the road
- Significant torque gains in the mid-range, just where you need it
- Double-walled muffler construction with



- · Sold in pairs
- · Made in the U.S.A.





| PART # | DESCRIPTION | SUG. RETAIL |
|-----------|--|-------------|
| | FLHT/FLHR/FLHX/FLTR MODELS W/ NON-CATALYST MUFFLERS FLHX/FLTRX/HD FL TRIKE MODELS) | |
| 1801-0906 | Chrome with black Xylan® coated end caps | \$779.95 |
| 1801-0907 | Chrome with chrome end caps | 779.95 |

SUPER E PARTIAL CARBURETOR KIT

and S&S teardrop air cleaner assembly

• Super E has a 17/6" throat at the butterfly and a 19/16" venturi and is recommended for use on Big Twin or Sportster engines up to 100-cubic-inch

· Includes an S&S Super E gas carburetor

 Manifold and mounting hardware not included; must be purchased separately

NOTE: S&S Super E carburetors require the use of a two-cable, pull open/pull close throttle assembly.

NOTE: 36-65 Models will require a 1" spacer block to clear external oil line (sold separately).



PART # DESCRIPTION SUG. RETAIL

1001-0045* For 36-84 Big Twin and 57-85 XL models w/ standard tank \$514.95

MASTER JET KIT FOR S&S CARBS

- · For jetting all Super B, E and G carbs
- Contains one of all intermediate jets (.025, .0265, .028, .0295, .031, .032, and .033 inch) and one of all main jets (.062, .064, .066, .068, .070, .072, .074, .076, .078, .080, .082, and .084 inch)



| PART # | DESCRIPTION | SUG. RETAIL |
|------------|--|-------------|
| 1007-0402* | Master jet kit for Super B, E and G carbs | \$80.95 |

MASTER CARBURETOR REBUILD KIT

- Kit includes body, accelerator pump, fasteners, springs, idle mixture screw, seat and needle assembly
- Made in the U.S.A.



| 466 | | |
|-----------|--|-------------|
| PART # | DESCRIPTION | SUG. RETAIL |
| 1003-0453 | Master rebuild kit Super A and B carb | \$69.95 |

REPLACEMENT CARB COMPONENTS

· For Super E and G carburetors



| PART # | DESCRIPTION | SUG. RETAIL |
|-----------|--------------------------|-------------|
| 1003-0452 | Carburetor bowl assembly | \$70.95 |



AMBUSH SERIES

· Constructed of CNC billet aluminum

 Include adjustable brake arm with serrated toe peg, single-arm shifter lever with serrated toe peg, inner shaft rod lever and shifter shaft

· Required hardware included

 Matching floorboards, rear boards, passenger pegs, bag latches and turn signal delete plates sold separately

. Made in the U.S.A



1621-0716



| PART # | DESCRIPTION | SUG. RETAIL |
|--|-----------------------------|-------------|
| FOR 14-16 FLH | T, FLHR, FLHX, FLTRX MODELS | |
| 1621-0716 | Chrome | \$699.95 |
| 1621-0717 | Gloss black | 699.95 |
| FOR 11-13 FLH | T, FLHR, FLHX, FLTRX MODELS | |
| 1621-0714 | Chrome | 699.95 |
| 1621-0715 | Gloss black | 699.95 |
| FOR 08-10 FLH | T, FLHR, FLHX, FLTR MODELS | |
| 1621-0712 | Chrome | 699.95 |
| 1621-0713 | Gloss black | 699.95 |
| FOR 97-07 FLT, FLHT, FLHR, FLHX, FLTR MODELS | | |
| 1621-0710 | Chrome | 699.95 |
| 1621-0711 | Gloss black | 699.95 |

BILLET LICENSE PLATE FRAMES WITH LIGHT

- · Constructed of billet aluminum
- · LED tag light
- · Accept most 4" x 7" license plates
- · Hidden mounting hardware
- License plate frame works perfectly in the Misfit Steel Rear Fender
- Made in the U.S.A.







| PART # | DESCRIPTION | SUG. RETAIL |
|-----------|-------------|-------------|
| 2010-1271 | Chrome | \$264.95 |
| 2010-1272 | Gloss black | 264.95 |

AMBUSH SERIES SHIFT LINKAGE

- Constructed of CNC billet aluminum
- · Pressed in spherical bearings for a clean look
- · Mounting holes are 12" center-to-center
- Hardware included
- Matching foot control kit, front boards,passenger pegs/boards, bag latches and turn signal delete plates sold separately
- · Made in the U.S.A.





1601-0460

| PART # | DESCRIPTION | SUG. RETAIL |
|---------------|-----------------------------------|-------------|
| FOR 84-16 TOU | RING MODELS, 86-16 SOFTAIL MODELS | |
| 1601-0459 | Chrome | \$199.95 |
| 1601-0460 | Black | 199.95 |
| | | |



AMBUSH SERIES FLOORBOARDS

- Constructed of CNC billet aluminum
- · Serrated comfort grip design
- Driver floorboards measure 14.25" X 5.5"
- · Hardware included
- Matching Foot control kits, rear pegs, bag latches and turn signal delete plates sold separately
- · Made in the U.S.A.

NOTE: FLST/FLD models with passenger footpegs will require the use of OEM accessory passenger floorboard mounts.

| PART # | DESCRIPTION | SUG. RETAIL |
|--|------------------------|-------------|
| FOR 84-16 FLT, FLHT, FLHR, FLHX, FLTR, 09-13 H-D FL TRIKE, 86-16 FLST, 12-16 FLD MODELS | | |
| 1621-0718 | Driver, chrome | \$699.95 |
| 1621-0719 | Driver, gloss black | 699.95 |
| 1621-0720 | Passenger, chrome | 599.95 |
| 1621-0721 | Passenger, gloss black | 599.95 |





AMBUSH SERIES PASSENGER PEGS

- Constructed of CNC billet aluminum
- Feature 45° male mounts
- Serrated comfort grip design
- Measure 5" x 1.5"
- Fit most bikes with passenger footpeg mounts
- · Sold in pairs
- Made in the U.S.A.



| PART # | DESCRIPTION | SUG. RETAIL |
|-----------|-------------|-------------|
| 1620-1563 | Chrome | \$239.95 |
| 1620-1564 | Gloss black | 239.95 |


LINDBY CUSTOILING

THE TWINBAR

FRONT TWINBAR®

- Patented Twinbar combination engine guard with highway pegs is engineered with the rider's comfort in mind
- Sleek, triple-chrome-plated designs
- Constructed from 1¼" o.d. tubing and features flip-down pegs that allow riders to adjust riding positions
- Easily installed with included hardware
- U.S. Patent #D521412S
- U.S. Patent #6.981.713B2
- U.S. Patent #7.083.181B2

NOTE: Not recommended for use with extended forward controls.



| PART # | DESCRIPTION | SUG. RETAIL |
|-----------|----------------------|-------------|
| 1624-0306 | For 98-16 FLTR/FLTRX | \$449.95 |



SPORTSTER MID-CONTROLS

- Move foot position approximately 1" up, 1" back and 1.5" narrower per side for increased ground clearance when cornering
- · Utilize OEM rear master cylinder and shift lever
- Designed to fit seamlessly with RSD slant 2-into-1 exhaust system
- Eliminates bulky, heavy OEM cast steel foot peg brackets, bell crank brake rod and master cylinder bracket
- Available in Contrast Cut[™] or Black Ops[™]
- Contrast Cut[™] finish starts with a polished mid-control that has been black anodized, then recut to open up the design
- Black Ops™ is perhaps the toughest yet, featuring a gloss black on top of a contrasting textured black finish
- Made in the U.S.A.





| PART # | DESCRIPTION | SUG. RETAIL |
|-------------|--------------|-------------|
| FOR 14-16 X | L MODELS | |
| 1623-0340 | Contrast Cut | \$599.95 |
| 1623-0341 | Black Ops | 599.95 |



LED INDICATOR LIGHT KIT FOR RSD CAFE GAUGE & HEADLIGHT RELOCATORS

- Keeps your indicator light functionality with a LED unit when using the RSD café gauge and headlight re-locator
- Five LED lights in one arc-shaped weatherproof unit allow all OEM warning and indicator functions (Outer Green: L&R Turn indicators; Red: Oil Pressure; Blue: High Beam and Center; Green: Neutral)
- · 12" long wiring lead
- Wire insulation color matched to OEM wiring for ease of installation
- Wires must be soldered and heat shrunk to OEM harness



For 14-16 XL (except 1200X,

1200V, 11-16 1200C)



2210-0408

UPPER FORK TUBE COVERS FOR RSD CLIP-ONS

- CNC machined billet aluminum
- Slide over OEM fork tubes to black out the exposed fork area between triple clamps
- 5¾" length allows for use with RSD clip-ons
- Gloss black finish
- Sold in pairs
- Made in the U.S.A.



\$63.95

| PART # | DESCRIPTION | SUG. RETAIL |
|-----------|--|----------------------|
| 0411-0134 | For 04-16 XL w/ clip-on handlebars (except XL1200X, 11-16 XL1200C, XL883L) | ^{\$} 159.95 |



SLUGGER 1.8kW HIGH-TORQUE STARTER MOTORS

 Starters are assembled in the U.S.A. with heavy-duty components and tested with state-of-the-art equipment

 Starter offers superior windings, high-tolerance heavy-duty clutch and a thicker commutator that resists flying shorts

 1.8kW output has the torque to start any monster motor with the least amount of amperage drain

· Static balanced for smoother operation

 Low-profile design will clear the electronic speedometer sensor for easy installation

• Starters are longer than stock but require no modifications to bike for a perfect fit

| PART # | DESCRIPTION | SUG. RETAIL |
|--------------|-------------------|-------------|
| FOR 07-16 BI | G TWIN, 06 DYNA (| GLIDE |
| 2110-0588 | Chrome | \$447.95 |
| 2110-0589 | Black | 447.95 |



CYCLE ELECTRIC ALTERNATOR KITS

- Kits include stator, rotor, black rectifying voltage regulator and mounting hardware
- . Made in the U.S.A.

NOTE: Adding electrical accessories increases amperage usage. When doing so, it is important to consider amperage ratings of switches and wires. If you draw too many amps through a switch or wire, it will heat up and may burn. Fuses and breakers are sized to protect wiring and switches. DO NOT CHANGE 30A MAIN BREAKER TO A 50A BREAKER. THE SWITCHES AND WIRING WILL NOT BE PROTECTED.

| PART # | DESCRIPTION | SUG. RETAIL |
|-----------|---|-------------|
| 2112-1130 | For 00 Softtail; 29A at 2500 rpm | \$462.95 |
| 2112-1128 | For 09-13 XL 883; 27A at 2500 rpm | 529.95 |
| 2112-1129 | For 09-13 XL 1200, 08-12 XR 1200; 27A at 2500 rpm | 529.95 |
| 2112-1126 | For 07-08 XL 883; 27A at 2500 rpm | 529.95 |
| 2112-1127 | For 07-08 XL 1200; 27A at 2500 rpm | 529.95 |
| 2112-1125 | For L84-90 XL; 19A at 2500 rpm | 1,046.95 |



2110-0588

2110-0589



- · Replaces all H4-style headlight bulbs
- · Uses stock reflector and bulb housing
- 6000K (6000 Kelvin) daylight white (not yellow) light beam with no blue tint
- · Built-in ballast with active heat-management fan
- Offers a super bright 2000 lumen LED output (versus standard H4 lumen output of 800-1200 lumens)
- Draws less than 1 amp compared to stock bulb at 5 amps
- · Easy do-it-yourself plug-cand-play installation

 Kit includes several different mounting adaptors to fit 90 percent of all motorcycle models



| PART # | DESCRIPTION | SUG. RETAIL |
|-----------|--------------------------------|---------------------|
| 2060-0535 | H4-style LED headlight bulb | ^{\$} 69.95 |



LED PASSING LAMP BULBS

- Convert stock driving lamp bulbs to high-performance LED lighting
- Direct replacement for 881-style passing lamp bulbs
- Shine at 6000K
- 420 lumens per bulb
- Use Cree LEDs (11 watt) for a pure white color with no yellow tint like standard halogen bulbs
- Measure .492" x 1.870"
- Plug-n-play installation

No modules or special resistors needed





| PART # | DESCRIPTION | SUG. RETAIL |
|-----------|-------------------------------|-------------|
| 2060-0507 | LED 881 passing lamp bulbs | \$79.95 |





LED WRAP-AROUND **TURN SIGNALS**

- 30 super-bright amber LEDs per side
- Available with the choice of a clear or smoke lens
- T06061 billet aluminum housings in chrome or gloss black finish
- Available for: 39mm, 41mm, 43mm and 49mm forks
- · Sold in pairs
- · Made in the U.S.A.

NOTE: Load equalizer may be required.





| THE REAL PROPERTY. | | | |
|--------------------|--------|-------|-------------|
| PART # | FINISH | LENS | SUG. RETAIL |
| 39MM | | | |
| 2020-1210 | Chrome | Clear | \$259.95 |
| 2020-1211 | Chrome | Smoke | 259.95 |
| 2020-1212 | Black | Clear | 259.95 |
| 2020-1213 | Black | Smoke | 259.95 |
| 41MM | | | |
| 2020-1214 | Chrome | Clear | 259.95 |
| 2020-1215 | Chrome | Smoke | 259.95 |
| 2020-1216 | Black | Clear | 259.95 |
| 2020-1217 | Black | Smoke | 259.95 |
| 43MM | | | |
| 2020-1218 | Chrome | Clear | 259.95 |
| 2020-1219 | Chrome | Smoke | 259.95 |
| 2020-1220 | Black | Clear | 259.95 |
| 2020-1221 | Black | Smoke | 259.95 |
| 49MM | | | |
| 2020-1222 | Chrome | Clear | 259.95 |
| 2020-1223 | Chrome | Smoke | 259.95 |
| 2020-1224 | Black | Clear | 259.95 |
| 2020-1225 | Black | Smoke | 259.95 |



ON BOARD POWER PORT AND Y ADAPTER

- · Plugs into on-board diagnostic port
- 100% plug-n-play
- Acts like a cigarette lighter port in your automobile; works great for powering and charging accessories while riding
- Y adapter gives you two available ports to tap for 12V switched power
- Made in the U.S.A.



| PART # | DESCRIPTION | SUG. RETAIL |
|--------------------|---|-------------|
| FOR 11-16 SOFTAIL, | 12-16 DYNA, 14-16 ALL MODELS W/ CAN-BUS | |
| 2120-0811 | Power port/plug | \$19.95 |
| 2120-0810 | V adanter | 23 95 |

J.W. SPEAKER.

MODEL 8700 EVOLUTION 2 7" ROUND LED HEADLAMP KIT

- Direct replacement for most 7" headlights
- · Superior visibility, safety

and durability

1150 lumen output (high beam), 750 lumen output (low beam)

Easy, plug-n-play



· Includes mount kit for

Dresser applications

. Made in the U.S.A.

Dresser Mount Ki

2001-1278

| PART # | DESCRIPTION | SUG. RETAIL |
|-----------|-------------|-------------|
| 2001-1277 | Black | \$449.95 |
| 2001-1278 | Chrome | 449.95 |



Saves time by streamlining handlebar wiring jobs

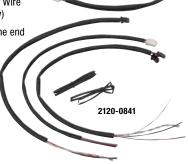
Kits include all the materials necessary to extend the wires for hand controls and Throttle By Wire controls (sold separately)

Terminals crimped on one end

· Cut-to-length design will accommodate up to 20" Ape Hanger handlebars

Includes OEM color matching wires and heat shrink

· Made in the U.S.A.



2120-0840

| | | - |
|-----------|--|-------------|
| PART # | DESCRIPTION | SUG. RETAIL |
| 2120-0840 | Electronic Throttle Control extension for 16 FLHT/FLHR/FLTRX/ FLHX and 16 Softail models | \$44.95 |
| 2120-0841 | Handlebar controls extension kit for 16 FLHT/FLHR/FLTRX/FLHX and 16 Softail models | 89.95 |



DRAG SPECIALTIES

As most of you know, we do not often sound our own horns in here. But every now and then we like to remind everyone that if a product has the Drag Specialties brand on it, both you and your customer can rest assured that for quality and value there is nothing better. We're also aware that value means nothing if you can't get the Drag products your customers want. That's why we carefully plan, stock and quickly ship using our state-of-the-art warehouse network. We invite you to take a look at some of our own latest offerings, all backed by the Drag name.

REAR BRAKE ROTOR

- High-quality cast iron construction with a ground finish
- Designed for use with 0EM or aftermarket brake calipers
- Exact replacement for the OEM rotors
- · Sold each; two required

NOTE: It is recommended the brake rotors be replaced in pairs.



| PART # | FITS MODEL | SUG. RETAIL |
|-----------|---|-------------|
| 1710-3065 | For 09-12 FLHTCUTG, FLHXXX; repl. OEM #83425-09 | \$118.95 |

FOOTBOARDS

- Steel construction with a chrome or black powdercoat finish
- Rubber pads isolate the foot from vibration and add comfort on long rides
- Splined male mounts allow you to adjust the angle of the footboards to the ideal position
- 3" boards measure approximately 23/4" L x 4" W
- 4" boards measure approximately 3½" L x 4" W
- · Sold in pairs

NOTE: Will not fit 13-16 FXSB/SE, 11-13 FXS, 08-11 FXCW/C, 13-16 XL1200V/XL1200X/ XL1200C models.



| PART # | DESCRIPTION | SUG. RETAIL |
|-------------|---------------|------------------|
| CHROME | | |
| 1621-0722 | 3" Footboards | \$125.9 5 |
| 1621-0724 | 4" Footboards | 125.95 |
| GLOSS BLACK | | |
| 1621-0723 | 3" Footboards | 125.95 |
| 1621-0725 | 4" Footboards | 125.95 |

OIL FILTERS



| PART # | DESCRIPTION | SUG. RETAIL |
|---|-------------|----------------|
| FOR 14-16 INDIAN CHIEF, CHIEFTAIN, ROADMASTER | | |
| 0712-0479 | Black | \$ 7.95 |
| 0712-0480 | Chrome | 9.95 |

BRAKE PADS

- Semi-metallic brake pads are a pad choice between sintered metal or organic brake pads
- Offer greater stopping power and long wear
- Asbestos, nickel, and lead free
- Available for front and rear applications



SADDLEWEN is owned and staffed by riders of all types and persuasions. Their experience with all forms of motorcycling along with what they learn from other enthusiasts is incorporated into the products they research and develop every day. They like to point out that their great-performing products all feature superior craftsmanship and materials along with built-in value. Your customers will appreciate the fact that they can be rolling in style without running out of cash.







PHANTOM PADS

- One of the most comfortable, lowest profile and best looking seats on the market
- Phantom pads deliver looks and comfort that have made Saddlemen a household name for motorcycle riders everywhere
- Each pad is engineered with a sturdy PE foundation: a layer of highly resilient foam combined with a layer of memory foam
- The rugged, but compliant, cover works to keep riders and passengers comfortable for long stretches of highway time
- Each pad attaches easily and securely with its limited-lifetime warranted, unique dryinstallation, dual-cavity suction cup and can be removed just as easily using the built-in quick release pull tab
- The pads' non-abrasive liner also ensures your expensive rear fender paint job is protected during attachment or removal

- Available in three sizes: 6" (1¾" H x 6" W x 10" L), 7" (1¾" H x 7" W x 10" L) and 9" Contoured (1¾", 9" W x 10" L in four styles
- · Made in the U.S.A.
- Dominator combines leading-edge styling with comfort enhancing Gel Channel technology for a truly unique seat that looks and feels great
- Knuckle is engineered to brashly transform your bike with its deep, aggressive ribs that are carefully stitched into element-resistant distressed Saddlehyde™ cover
- Lariat is covered in genuine distressed brown leather; it's as close to having a true western horse saddle as you can get
- The S3's fit and finish matches its street-smart looks with two cover options to choose from: Standard Saddlehyde™ and element-resistant distressed Saddlehyde™ cover

| PART # | DESCRIPTION | SUG. RETAIL |
|-----------------|--|-------------|
| 6" PADS | | |
| 0807-0168 | Dominator | \$155.00 |
| 0807-0171 | Knuckle | 155.00 |
| 0807-0174 | Lariat | 165.00 |
| 0807-0177 | S3, Standard Saddlehyde [™] | 155.00 |
| 0807-0180 | S3, Element-resistant distressed Saddlehyde™ | 155.00 |
| 7" PADS | | |
| 0807-0169 | Dominator | 155.00 |
| 0807-0172 | Knuckle | 155.00 |
| 0807-0175 | Lariat | 165.00 |
| 0807-0178 | S3, Standard Saddlehyde™ | 155.00 |
| 0807-0181 | S3, Element-resistant distressed Saddlehyde™ | 155.00 |
| 9" CONTOUR PADS | | |
| 0807-0170 | Dominator | 160.00 |
| 0807-0173 | Knuckle | 160.00 |
| 0807-0176 | Lariat | 173.00 |
| 0807-0179 | S3, Standard Saddlehyde [™] | 160.00 |
| 0807-0182 | S3, Element-resistant distressed Saddlehyde™ | 160.00 |
| | | |





IGNITION SWITCH COVER

- Fits over stock ignition switch and is attached with a setscrew
- Made of CNC-machined 6061 T-6 aluminum
- Available in either chrome or black anodized finish
- Made in the U.S.A.



2106-0370



2106-0373





2106-0367

2106-0372

| PART # | DESCRIPTION | SUG. RETAIL |
|-----------|------------------------------|-------------|
| FOR 14-16 | FLHT/FLTRX/FLHX/FLHTCUTG | |
| 2106-0369 | Platinum Cut, chrome | \$67.95 |
| 2106-0370 | Platinum Cut, black anodized | 67.95 |
| 2106-0373 | Cross Cut, chrome | 67.95 |
| 2106-0374 | Cross Cut, black anodized | 67.95 |
| FOR 93-06 | FLT/FLHT/FLTR/FLHX | |
| 2106-0367 | Platinum Cut, chrome | 67.95 |
| 2106-0368 | Platinum Cut, black anodized | 67.95 |
| 2106-0371 | Cross Cut, chrome | 67.95 |
| 2106-0372 | Cross Cut, black anodized | 67.95 |




| PART # | DESCRIPTION | SUG. RETAIL |
|-----------|----------------------------------|----------------|
| FOR 07-16 | FLHT/FLHX/FLHR/FLTR/FXST/FLST, 0 | 6-16 FXD/FXDWG |
| 1105-0178 | 3 Chrome | \$326.95 |
| 1105-0179 | Black anodized | 326.95 |



BANANA BOARDS

- Trademark curved design features machined billet aluminum with black rubber inserts
- Provide style and proven long-haul comfort
- Easy installation using stock mounts
- Gloss black finish with bright finish rivets
- Optional matching banana shifter pedals, rear board covers, footpegs, and brake pedal covers available separately
- Made in the U.S.A.



| 1603-0 | 0305 | |
|-------------|---|-------------|
| | | 1620-1601 |
| PART # | DESCRIPTION | SUG. RETAIL |
| | T/FLTR/FLHT/FLHR/FLHX, 09-13 H-D IGINALLY EQUIPPED W/FLOORBOAR | |
| 1621-0731 | 19" Banana boards | \$311.95 |
| 1621-0732 | 14" Banana boards | 224.95 |
| | T/FLTR/FLHT/FLHR/FLHX, 09-13 H-C IGINALLY EQUIPPED W/FLOORBOAR | |
| 1621-0733 | Rear board covers | 169.95 |
| | T/FLTR/FLHT/FLHR/FLHX, 09-13 H-C IGINALLY EQUIPPED W/FLOORBOAR | |
| 1610-0477 | Brake pedal cover | 83.95 |
| OPTIONAL PE | GS | |
| 1603-0305 | Banana shifter peg (ea.) | 76.95 |
| 1620-1601 | Male-mount footpegs (pr.) | 185.95 |





VENTURA BOLT-ON SADDLEBAGS

- Constructed with premium leather for unmatched quality, durability and style
- Bags must be used in conjunction with a hard mount or detachable bracket system (sold separately)
- In order to ensure multiple models and style fitments, bolt-on bags are not pre-drilled
- Measure 16" L x 11" H x 7.5" W
- · Sold in pairs
- · Made in the U.S.A.

Note: Saddlebag supports are recommended for all saddlebags.



MIGHTY LEGEND BOLT-ON SADDLEBAGS

- Constructed with premium leather for unmatched quality, durability and style
- Bags must be used in conjunction with a hard mount or detachable bracket system (sold separately)
- In order to ensure multiple models and style fitments, bolt-on bags are not pre-drilled
- Measure 18" L x 12" H x 8" W
- · Sold in pairs
- . Made in the U.S.A.

Note: Saddlebag supports are recommended for all saddlebags



| PART # | DESCRIPTION | SUG. RETAIL |
|-----------|----------------------------|-------------|
| 3501-1121 | Ventura bolt-on saddlebags | \$435.00 |



| PART # | DESCRIPTION | SUG. RETAIL |
|-----------|-------------|-------------|
| 3501-1122 | Plain | \$495.00 |
| 3501-1123 | Studded | 525.00 |



MONTANA BOLT-ON SADDLEBAGS

- Constructed with premium leather for unmatched quality, durability and style
- Bags must be used in conjunction with a hard mount or detachable bracket system (sold separately)
- In order to ensure multiple models and style fitments, bolt-on bags are not pre-drilled
- Measure 13.5" L x 11.5" H x 7.5" W
- · Sold in pairs
- Made in the U.S.A.

Note: Saddlebag supports are recommended for all saddlebags.

